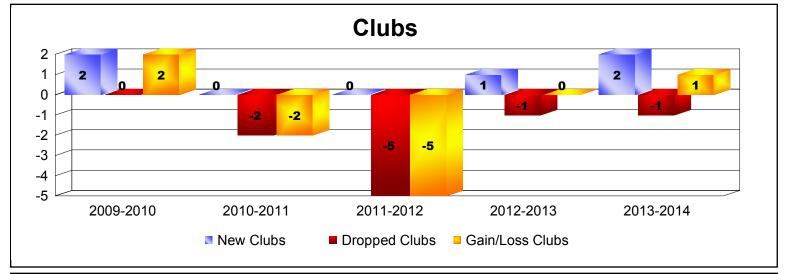
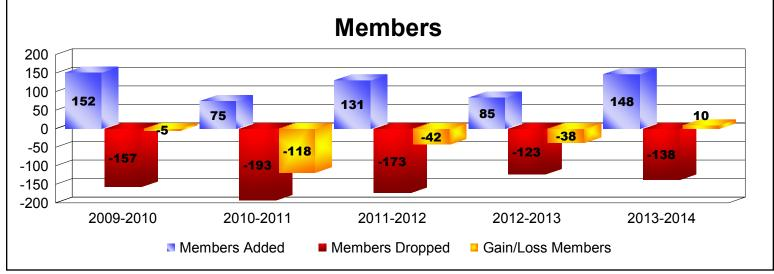
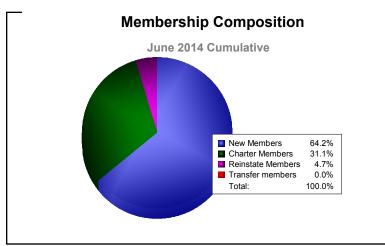
District 7 N

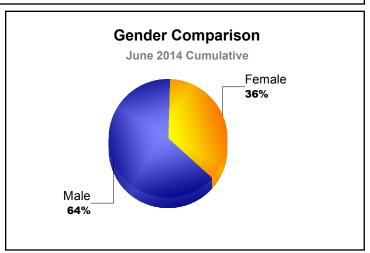
As of June 2014 Cumulative

Year	New Clubs	Dropped Clubs	Gain/ Loss Clubs	New Members	Charter Members	Reinstate Members	Transfer Members	Total Member Added	Total Members Dropped	Gain/ Loss Members
2009-2010	2	0	2	79	62	3	8	152	-157	-5
2010-2011	0	-2	-2	68	0	5	2	75	-193	-118
2011-2012	0	-5	-5	107	0	22	2	131	-173	-42
2012-2013	1	-1	0	53	25	3	4	85	-123	-38
2013-2014	2	-1	1	95	46	7	0	148	-138	10
Average	1	-2	-1	80	27	8	3	118	-157	-39









MBR0065 Page 1 of 1 9/2/2014 12:31:59PM